


CLEVERFIT EXIT LIGHT



The Cleverfit exit light is a proven market leader that is known for its reliable, robust design, energy efficiency and quality lithium battery technology.

The Cleverfit can be either wall or ceiling mounted with directional decals for single and double-sided applications provided in each box.

Applications



Office Buildings



Factories



Car Parks



Schools



Retail outlets







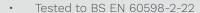




Features and Benefits

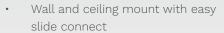














- Lithium Iron Phosphate or Nanophosphate® battery
- DALI® and Zoneworks® test options available
- Clevertest Plus System compatible









3 HRS





CLEVERFIT EXIT LIGHT

ORDERING INFORMATION	CLP	L10			
Standard	CCFLED	LCFLED			
Clevertest Plus System Compatible	Yes				
DALI	CCFLED-DALI	LCFLED-DALI			
Zoneworks® XT Hive	CCFLED-HVG	LCFLED-HVG			
Theatre Version	CCFLED-TH	LCFLED-TH			
Carton Quantity	5 pieces				
Weight - single (carton)	1.8kg (9kg)				
Dimensions (L x W x H)	355mm x 80mm x 215mm				
Directional Options	All Directional Inserts Included (Excluding theatre versions)				
Directional Options (Theatre Only)	Add Suffix to Part No, Double Sided -DS , Left Arrow -RL, Right -RR, Up -RU, Down -RD. eg CCFLED-TH-DS-R				

^{*} for additional variants please refer to the Clevertronics Product Guide or website.

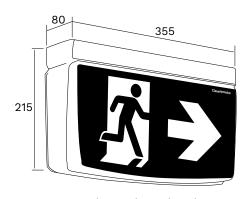
POWER, LAMPS AND BATTERY	CLP	L10			
Power Consumption (Standby / Max)	3.7W / 4.9W	2.5W / 4.5W			
Lamp(s)	100,000 Hour LEDs				
Battery	Lithium Iron Phosphate	Lithium Nanophosphate®			
Voltage (V) / Capacity (mAh)	3.2V / 1500mAh	3.3V / 2500mAh			
Charging Method	Intelligent Current Limited Constant Voltage				

TECHNICAL SPECIFICATIONS	CLP	L10
Operating Mode	Maintained	
Voltage (V) Frequency (Hz)	220-240V (50Hz)	
Construction- Body / Diffuser	ABS / PC	
Viewing Distance	30m	
Mounting Type	Wall & Ceiling (Single & Double Sided)	
Operating Temperature	0°C to 40°C	
IP Rating (IP)	IP20 (Weatherproof Version Available)	

ACCESSORIES	CLP	L10
Cantilever Bracket	CLVRBRT-CF-WP	CLVRBRT-CF-WP
Wireguard (Wall Mount)	2530050	2530050
Wireguard (Ceiling Mount)	2530110	2530110

LUMINAIRE CLASSIFICATION	CLP			L10				
Without Automatic Testing	Х	1	AG	180	Х	1	AG	180
With Automatic Testing	Χ	1	AFG	180	Х	1	AFG	180

PROTECTION
Battery overvoltage & overcurrent protection
Battery deep discharge protection
Supply voltage polarity reversal protection
Battery short-circuit protection (charging will resume upon removal of fault)



Dimensions (mm)

The product details described in this document are current as at the version date of the document. We reserve the right to change product design, specifications or materials (Specifications) as part of our continuous improvement program. Please confirm the applicable Specifications at the time of placing your order.





^{*}Warranty information located at: https://clevertronics.co.uk/product-warranty-statement/